.ıl' Emsi

Local Labour Market Outlook

HASTINGS

18 January 2021

Overview

The year 2020 will go down as one of the most significant in the history of the 21st century. The global Covid-19 pandemic has created more economic turmoil than the great financial crisis of 2008 and led to significant Government interventions to support the economy against strong headwinds. This situation will likely continue deep in 2021, affecting local economies and labour markets across the UK until Covid-19 is brought under control.

Some time between late-2019 and early-2020, the SARS-CoV-2 virus which causes the Covid-19 coronavirus disease arrived on the shores of the UK. As the spread of the disease rapidly increased among the population, the UK Government and devolved administrations in March 2020 ushered in national lockdowns that would last months in hope of slowing the spread of the virus.

The lockdowns created new economic conditions and constraints that businesses, organisations and institutions had never experienced including prohibitions to travel and social distancing. To support these economic stakeholders, the UK Government and devolved administrations deployed significant interventions including the Coronavirus Jobs Retention Scheme (CJRS), Self-Employment Income Support Scheme (SEISS) and mass non-domestic rates relief. Many of the interventions

will likely remain in place for sometime into 2021, when economic conditions will hopefully stabilise as the UK population is vaccinated against the virus.

While the mass vaccination of the population may bring the pandemic under control in the UK, local economies and labour markets despite central Government support may be dealt damage that could take time to repair. The speed of this recovery will be influenced by a number of factors such as progress made in fighting the virus in other countries that have strong trade links with the UK, how much support central Government continues to provide and the potential economic implications of the UK exiting the EU.

At this stage, the rate of recovery is hard to predict; however, using detailed Emsi labour market data, it is possible to see where we have come from and provide an indication of the economic impact of the pandemic to date. For example, at a very high-level, there were 32,810 jobs in Hastings before the pandemic struck. This situation may have now changed as the claimant count since February 2020 increased from 2,770 to 4,915 in October 2020, indicating there are fluctuations in labour market conditions that could have impacted on how many jobs there are within Hastings.

The following pages of the report examine the situation in Hastings in further depth, looking separately at industry, occupation and skill conditions.

KEY TRENDS

These three charts set out the key trends in the Hastings labour market. At the top, we look at the change in jobs from 2010 to 2019, with 1,800.00 added over that time representing growth of 5.8 per cent.

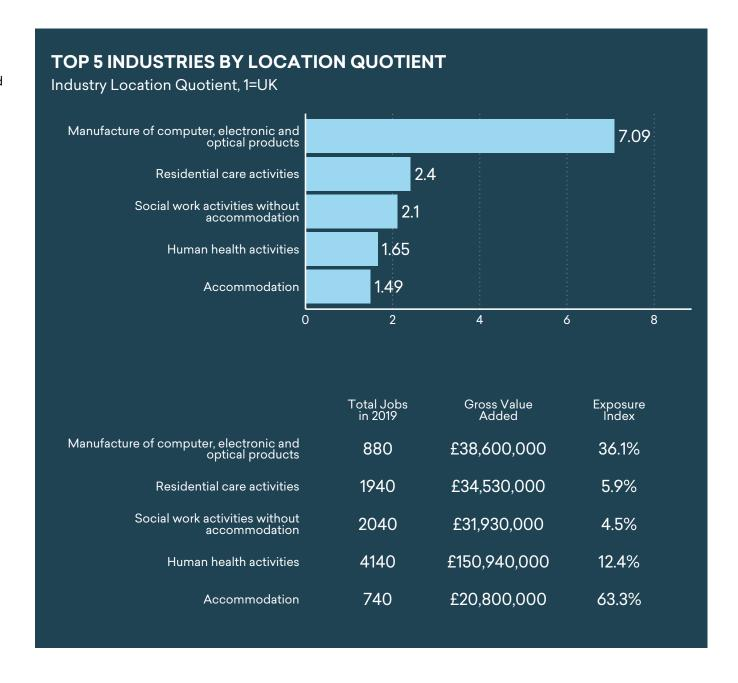
The other two charts explore the earliest indicators of the impact of the coronavirus and the measures to fight it on the local economy. From January to October, the claimant count — which now includes those needing support with their income as well as those without work — has risen by 80.7 per cent. Over the same time period, the number of active job postings risen by 385 or 21.8 per cent.



TOP INDUSTRIES

These charts highlight the top five most concentrated industries in Hastings measured using a Location Quotient (LQ) and the number jobs in each industry - industries are defined using two digit Standard Industrial Classifications (SIC). An LQ is the ratio between an industry or occupation local employment share and the national share, such that as the value goes above one it represents an industry or occupation concentration.

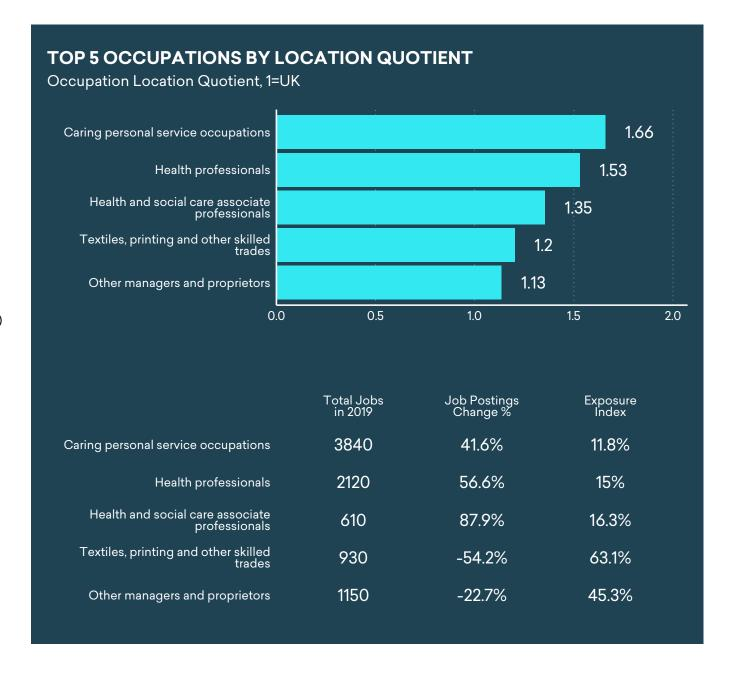
The most concentrated industry in Hastings before Covid-19 struck was manufacture of computer, electronic and optical products (LQ = 7.09), which generated 880 jobs. In comparison, the least concentrated industry (i.e. accommodation) generated 740 jobs. Employment in the sectors changed by 17.2% and 13.1% respectively between 2015 and 2019 before the Covid-19 arrived.



TOP OCCUPATIONS

These charts highlight the top five most concentrated occupations in Hastings measured using LQs and the number jobs in each occupation - occupations are defined using two digit Standard Occupational Classifications (SOC). The first chart indicates that caring personal service occupations are the most concentrated in Hastings followed by health professionals and health and social care associate professionals, with LQs of 1.66, 1.53 and 1.35 respectively.

There were 3,840 caring personal service occupations in Hastings in 2019, while the most concentrated industry that had the lowest LQ (i.e. other managers and proprietors) contained 1,150 jobs. Job numbers in these two occupations changed by 8.4% and 11.7% respectively between 2015 and 2019.



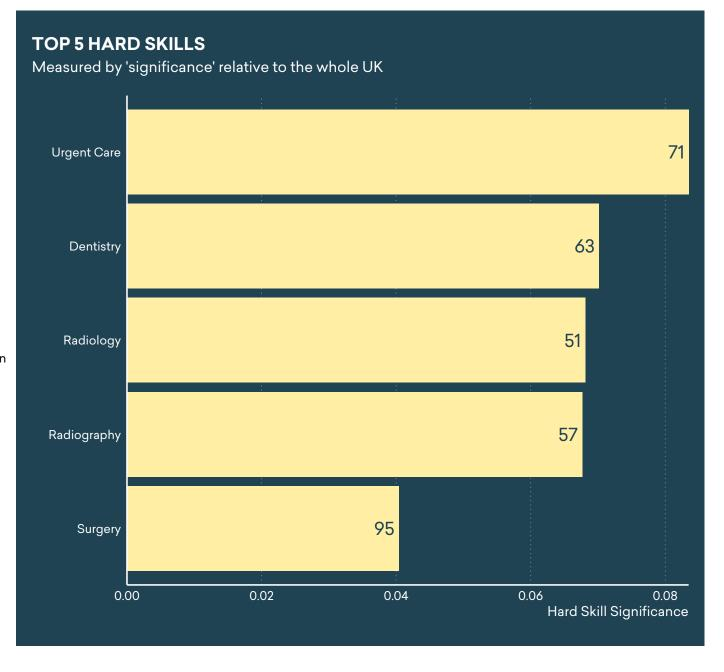
DEMAND FOR SKILLS

We firstly look at what the five most significant hard-skills (skills that a person has either been taught or learnt) within Hastings were during the period between January and October 2020 using Emsi job postings data. Significance is measured by considering the relative concentrations of hard-skills in Hastings compared to other areas of the UK.

Following on, we look at how numbers of unique job postings in Hastings have changed from January to October 2020 to gain an understanding of how Covid-19 may have impacted upon short-term demand for each skill.

Emsi job postings data analytics incorporates the capability to analyse the significance of hard skills in terms of their relative concentration in an area, compared to other areas of the country, thereby, helping to identify the potential skill niches of an area.

In Hastings, the most significant hard skill between January and October 2020 was urgent care, with 71 unique postings including a reference to the hard skill. The other hard skills within the top five most significant in Hastings were dentistry, radiology, radiography and surgery.



Emsi data

Our data is at the heart of what we do and we are confident that it is the most reliable, accurate and granular labour market insight available in the UK. We take the view that to get a realistic picture of your focus labour market, rather than looking at traditional labour market intelligence or 'big data' like job postings or profiles alone, you need them together. This is why we have uniquely integrated these different data sources, to give you one seamless dataset describing various aspects of the economy in your area and beyond — available through software tools, research consulting, or API access.



LABOUR MARKET INTELLIGENCE

Over 2 billion data points ranging across jobs, earnings, employment levels, education output, and more. Data are sourced from a range of government datasets; but we synthesise them and model to infer missing cases; then we project forward job counts ten years from latest BRES (now to 2028), detailed down to local areas (LAU1) and specific occupations (4-digit SOC) and industries (4-digit SIC).



JOB POSTING ANALYTICS

Harvested from tens of thousands of job boards, JPA is updated every month with between 800,000 and 1 million new unique postings - we have a database of more than 45 million postings as of writing. Every posting is categorised across occupation (4-digit SOC), detailed job title, location, company name and against Emsi's continuously updated library of nearly 30,000 common and hard skills. Metrics include posting counts, but also posting intensity, posting duration and salary.



PROFILE ANALYTICS

A database of 11 million professional employment profiles, Profile Analytics provides a supply-side counterpart to the content-rich, demand-side intelligence from JPA. Each profile captures occupation, detailed job title and location, just as with job postings, as well as categorising against Emsi's skills library. In addition, the data allows identification of universities and degree subject areas, as well as in some cases the career path through which a professional has reached their current role.